How to Sign-up for a Payment Plan

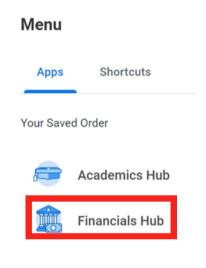


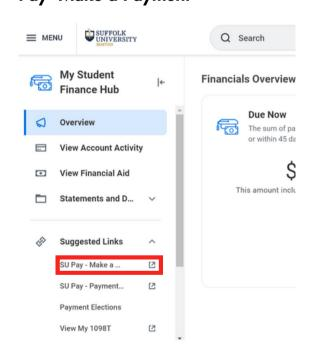
Enroll in Payment Plan and divide each semester's tuition and other expenses into up to five monthly payments (fewer months for late enrollment) over the course of the semester. The enrollment fee for the plan is \$40 or \$50 based on the payment plan you enroll in.

Students: Go to your SU Pay portal via Workday

Go to your Financials Hub

Under Suggested Links select SU
Pay- Make a Payment





Authorized Users: Login to SUPay from the Suffolk website www.suffolk.edu/payment

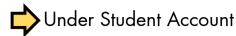
SU PAY - BILLING & PAYMENT GATEWAY

Suffolk University's payment site—SU Pay—allows you to view real time student accounts, tuition statements, make online payments, and set up payment plans.

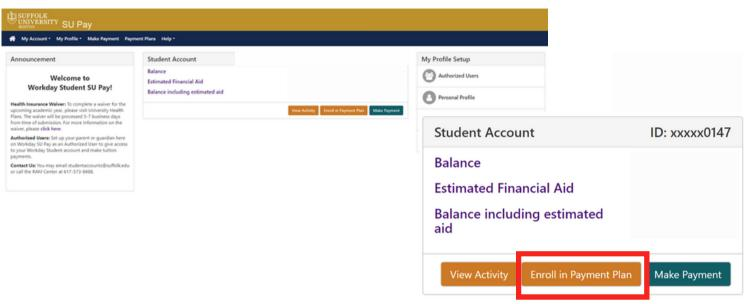


About Suffolk University Directory Student Account Services Payments & Refunds Payment Methods

Once on the homepage of SU Pay

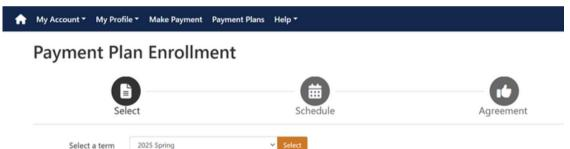






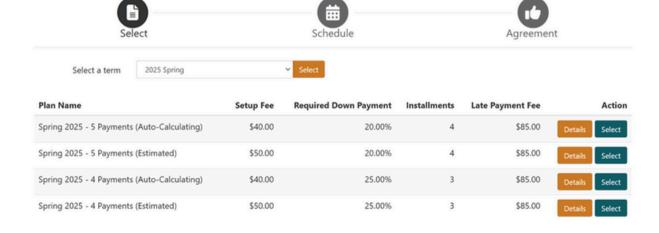


Select the term



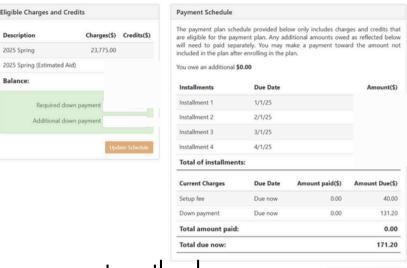


Select the Payment Plan option



This will bring you to a screen which shows the payment plan schedule including the down payment amount



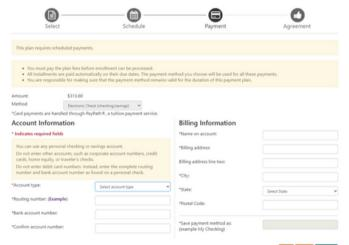


Select your payment method

Payment Plan Enrollment

| S | elect | Schedule | Payment | Agreement |
|-------------------|---------------------------|----------------------------------|--|--------------------|
| This plan require | es scheduled payments. | | | |
| All installm | | n their due dates. The payment n | nethod you choose will be used for all the alid for the duration of this payment pla | |
| | | | | |
| Amount: | \$313.60 | | | |
| Amount: Method | \$313.60 Select Method | ~ | | |
| | | ٧ | | Back Cancel Contin |

Input your Account Information



Once you click
continue the next
page will provide you
with an overview of
the plan

Accept and Submit the payment plan agreement

You now successfully enrolled yourself in the payment plan and will receive an email confirmation